



INVESTOR PRESENTATION

Q1 2024

Disclaimer



Information contained in this document is subject to change without further notice and it may not contain all material information concerning National Company for Learning and Education and its subsidiaries (the Company). The Company is not liable or responsible of accuracy of referenced information from external parties and the accuracy of data in this document. Investors should review the relevant announcements and financials published on Tadawul website and obtain professional advice where appropriate. The Company accepts no liability and will not be liable or responsible for any loss or damage arising directly or indirectly from the use of the contents of this document.

Information in this document contains projections and forward looking statements that reflect the company's current views with respect to future events and financial performance. These views are based on current assumptions which are subject to various risks and may change over time. No assurance can be given that future events will occur, that projections will be achieved, or that the Company's assumptions are correct. Actual results may differ materially from those projected.

This document is strictly not to be distributed without the explicit consent from the Company.



NCLE is celebrating its 66th anniversary since its inception in 1958







66 Years

Of Excellence in K-12 Education

2.9 K

Academic Staff



13

School Campuses Under Operation



28 k

Enrolled Students



37.4 k

Existing Students Capacity



Greenfield Schools Launched Last 5 yrs



Upcoming School Projects



14% CAGR

5-Year Enrollment



SAR 1.3 Billion

Total Assets



15%

Return on Equity



SAR 70.9 M

Dividends (FY 2023)



5%

Debt to Equity



Enrolled students grew to 28 k in Q1 2024 compared to 21.6 k in Q1 2023



	المِنْ النَّوْدِ النَّوْدِ النَّوْدِ النَّوْدِ النَّوْدِ النَّادِ النَّادِ النَّادِ النَّادِ النَّادِ النَّادِ 1958	ريت التربية النواجية <u>4</u> 1958	المنطقة المنط	المِنْ الْمَوْدِةِ الْمُوْدِةِ الْمُوْدِةِ الْمُؤْدِةِ الْمُودِةِ الْمُؤْدِةِ	يخ التربية النواجة <u>4</u> 1958		C		1958	مِينَ الْمَرْدُةِ الْمِينَةِ الْمِينَةِ الْمِينَةِ الْمِينَةِ الْمِينَةِ الْمِينَةِ الْمِينَةِ الْمِينَةِ الْم <u>4</u> 1958	1958 TNIS	1958 TNIS	1984
	TNS – AI- Rayyan	TNS – Al- Rawabi	TNS – Al- Nozha	TNS – Qurtubah	TNS – Buraidah	Al-Khwarizmi	Al-Ghad - King Abdullah	Al-Ghad – Al- Qairwan	TNS – Al- Qairwan	TNS – Al-Aridh	TNIS – Al- Aridh	TNIS – Dhahran	Al-Salam
Establishment	1980	2009	2013	2017	2019	2010	1990	2023	2020	2021	2023	2022	1984
Location	Riyadh	Riyadh	Riyadh	Riyadh	Qassim	Riyadh	Riyadh	Riyadh	Riyadh	Riyadh	Riyadh	Dhahran	Al- Khobar
Owned / Leased	Owned	Owned	Owned	Owned	Owned	Leased Land	Leased Building	Leased Building	Owned	Leased Building	Leased Building	Owned	Owned
Curriculum	int'i	lnt'i	lnt'i	int'i	int'i	9.201	<u> </u>	9.20 J	int'l	\$4000 ——————————————————————————————————	Int'l	Int'i	9580J
Optimal Capacity	5,250	4,375	4,375	1,280**	2,625	1,220	2,200	1,720	4,550	3,000	2,520	2,300	1,950
Enrolled Students	4,440*	4,150	3,333*	1,266	2,035	1,190	1,701	378	3,917	2,316	977	838	1,485
Utilization	85%	95%	76%	99%	78%	98%	77%	22%	86%	77%	39%	36%	76%

37,365 Student

8 8 8 Q1 2024 Optimal Capacity

%75 Of Optimal Capacity

Q1 2024 Utilization Of Campuses

28,026 Student

ବ୍ଲିଟିଡ଼ି Q1 2024 Enrolled Students



Diversified Offering

National & International Programs

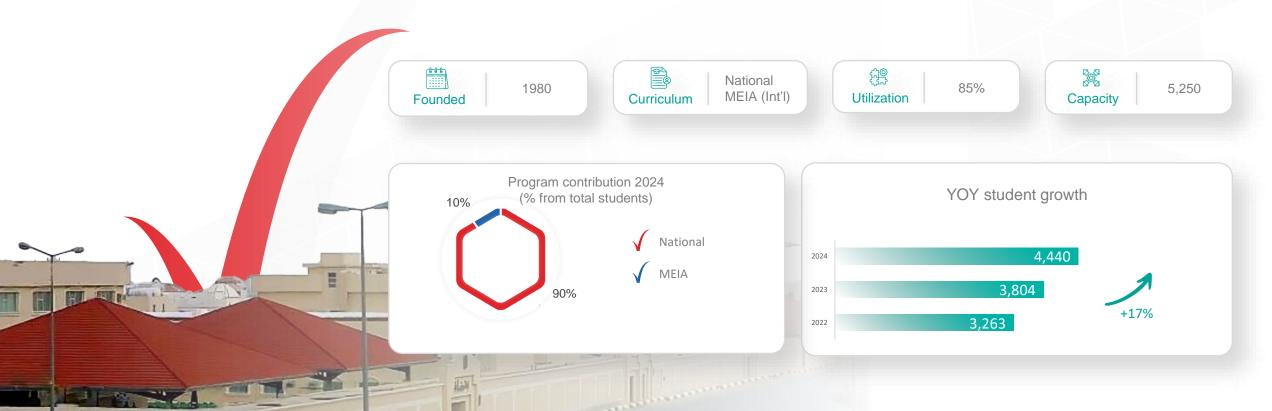
^{*} Includes 452 Students from MEIA Academy Al-Rayyan and 644 MEIA Academy Al-Nozha.

^{**} Qurtubah School's capacity increased from 1,050 students to 1,280 students by September 2023 as the company injected CAPEX of SAR 450 K for additional 10 classrooms to absorb increasing demand.



Al-Rayyan School Campus Highlight










Al-Rawabi School Campus Highlight

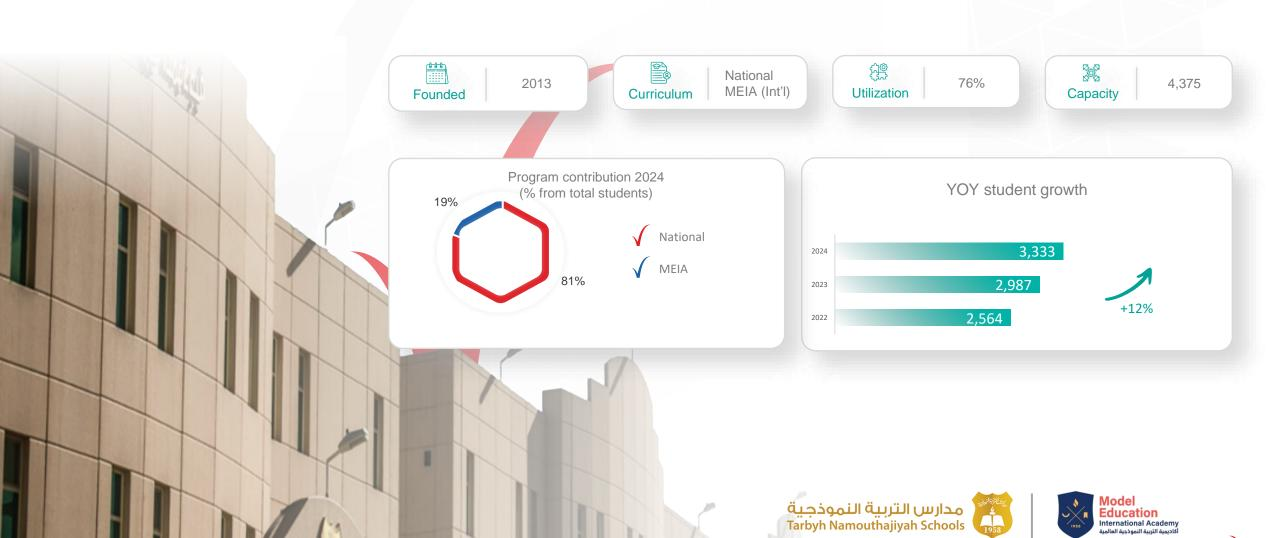






Al-Nozha School Campus Highlight

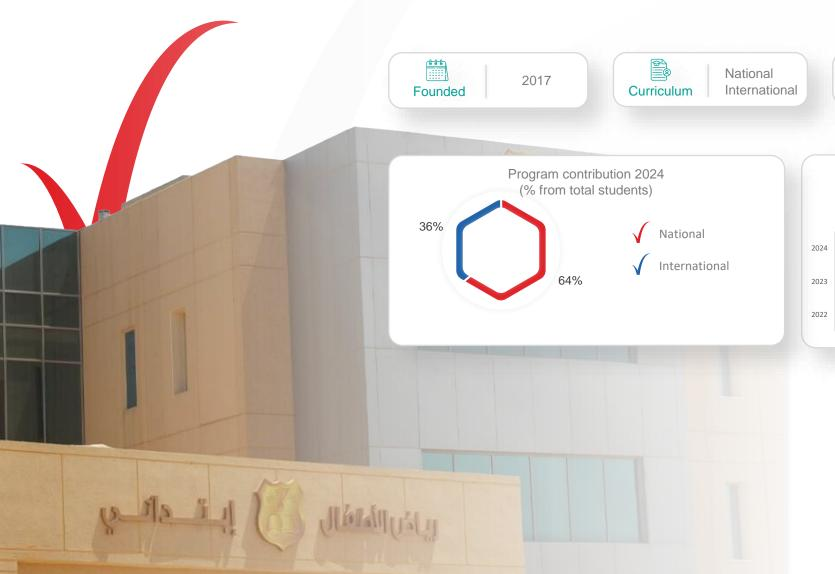


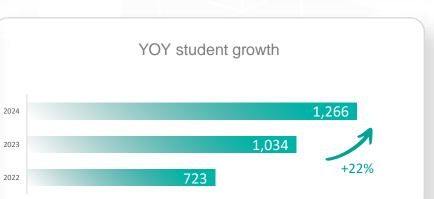


Qurtubah School Campus Highlight



1,280





99%

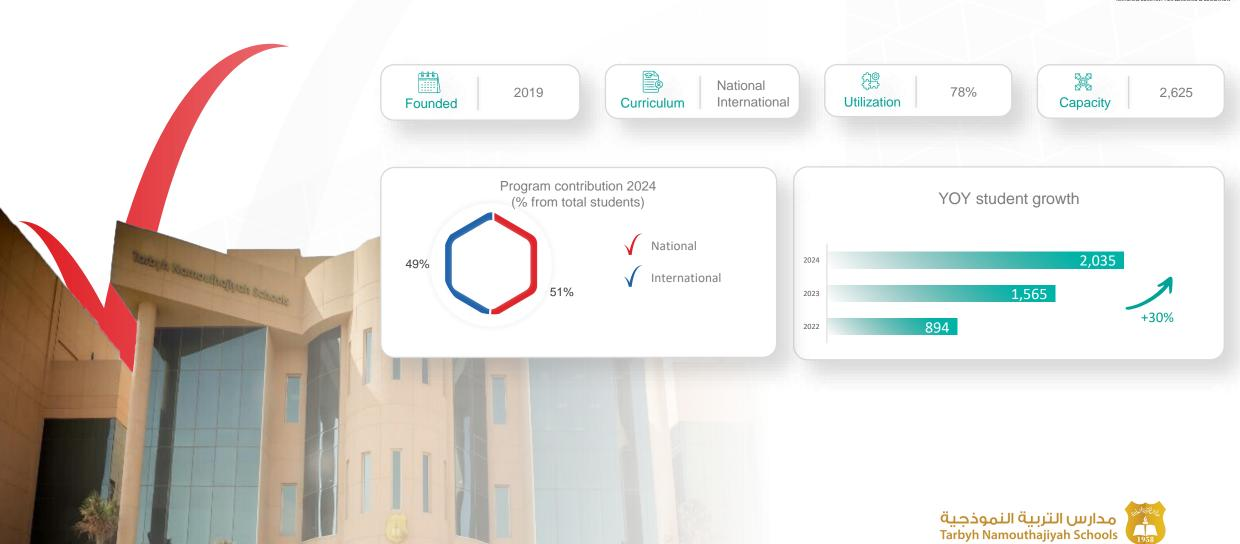
Utilization

Q Q

Capacity

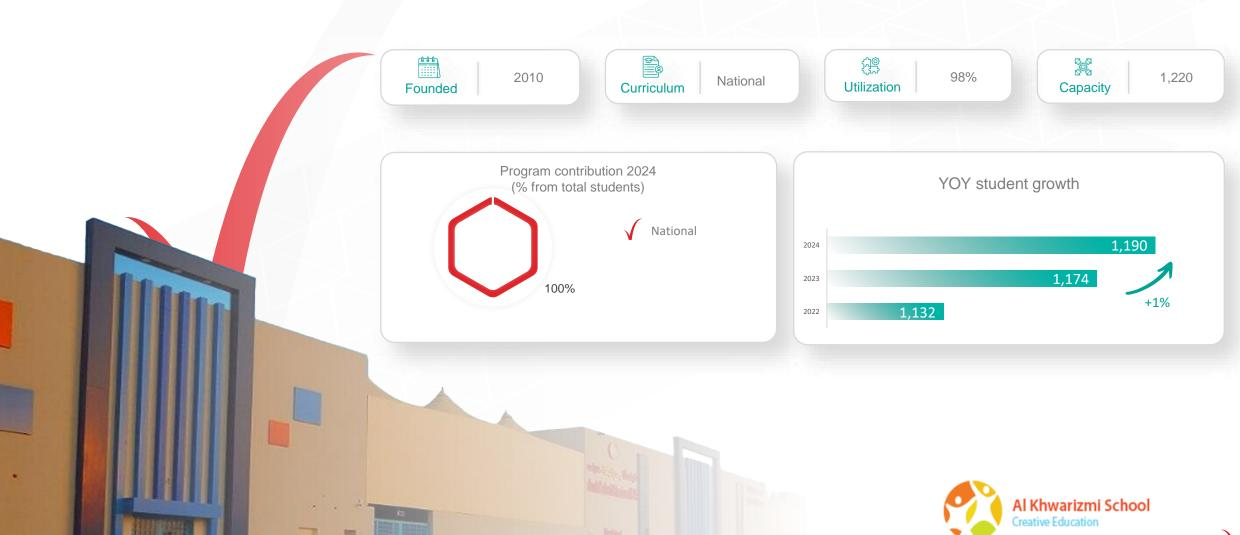
Buraidah School Campus Highlight





Al-Khwarizmi School Campus Highlight





Al-Ghad – (King Abdullah district) School Campus Highlight

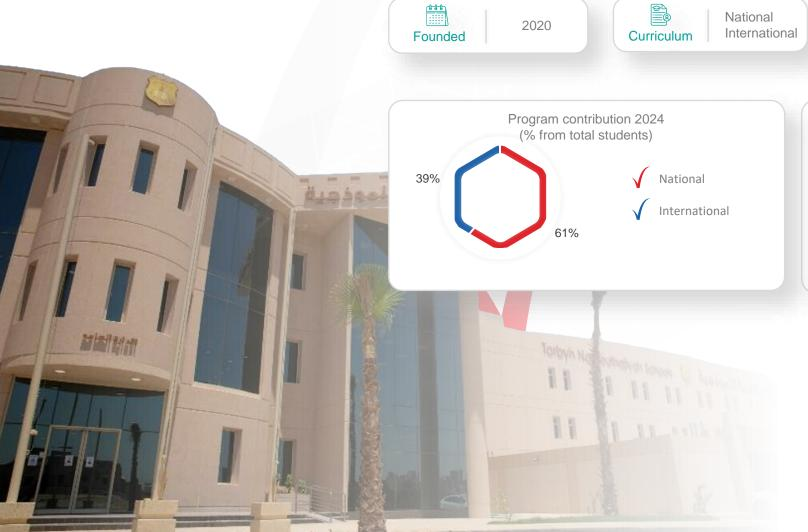




Al-Qairwan School Campus Highlight



4,550



YOY student growth 3,917 3,247 2023 +21% 2,310

86%

Utilization

2022

Q Q

Capacity

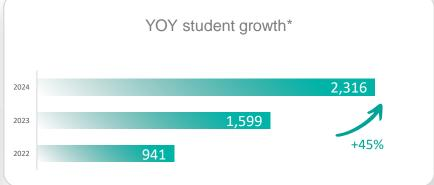


Al-Aridh National School Campus Highlight









* International curriculum students is excluded from the chart across the years as they were transferred to the new campus (Aridh 2) starting from 2023/2024 academic year.

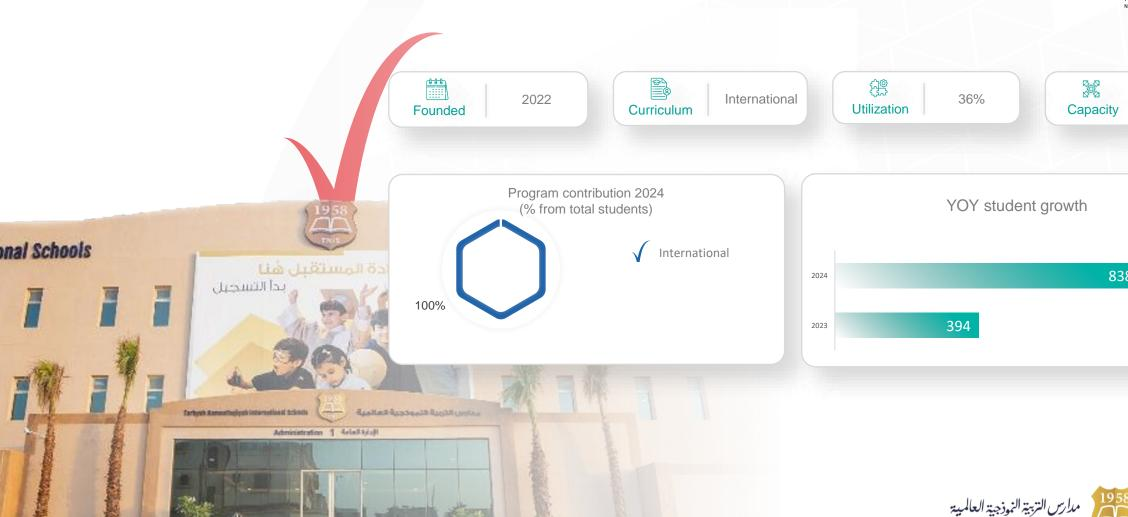




Al-Dhahran School Campus Highlight



2,300





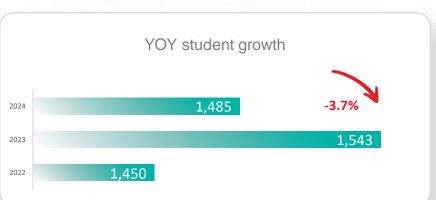


Al-Salam School Campus Highlight





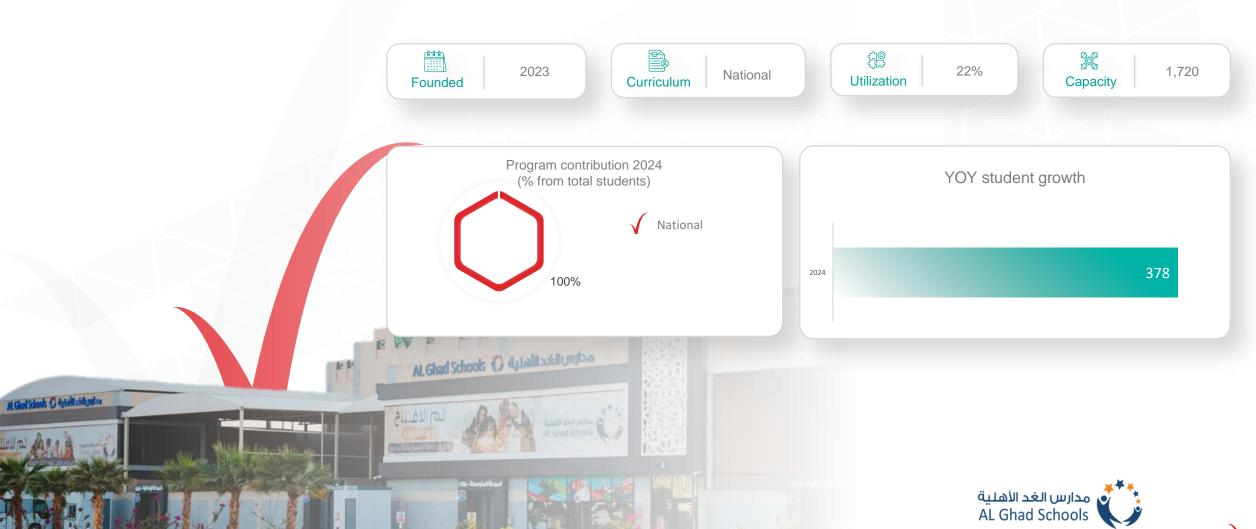






Al-Ghad - AlQairwan School Campus Highlight

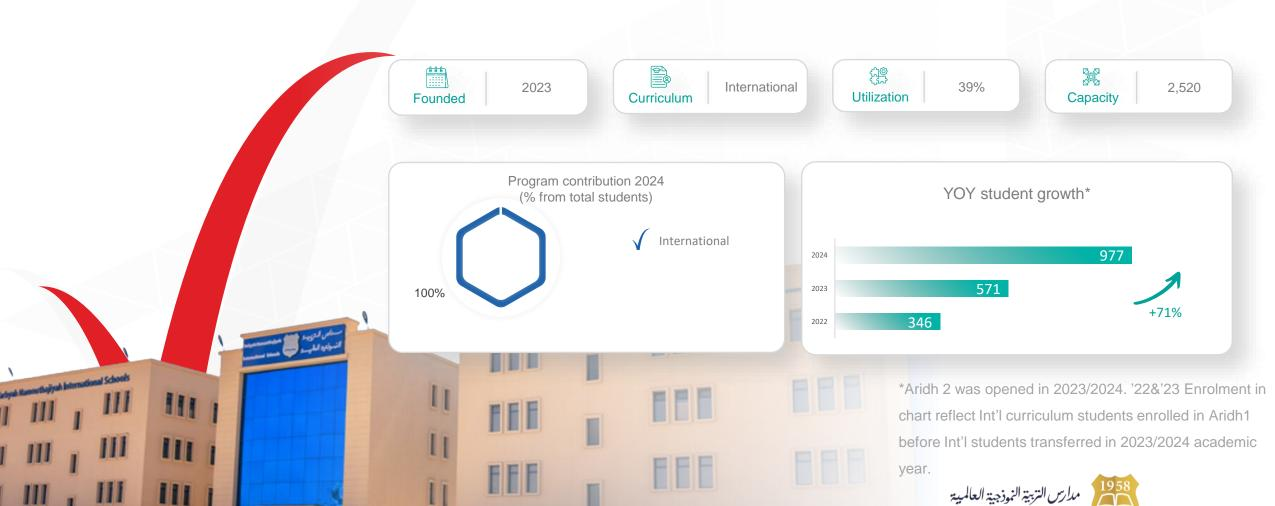




Al-Aridh International School Campus Highlight

الإطرةالعلية







NCLE students excelled in 2023 academic year





NCLE won the labor award



8 NCLE students in the world robotic Olympiad



TNS 1st in table tennis among KSA schools



NCLE student won Hamdan bin Rashid prize



NCLE student 2nd in Karate among KSA schools



NCLE female students won the KSA schools football league



NCLE 8th in English Olympics in KSA



NCLE student 2nd in Taekwondo among KSA



NCLE student 1st in Gymnastic among KSA



NCLE students won 1st and 2nd in cultural awards



NCLE students first in Lego competition



NCLE female students won the KSA schools basketball league



NCLE student 1st in public speaking among KSA schools



NCLE student _{\$\varphi\$} in fencing among KSA schools



NCLE student \mathcal{L}^{rd} in jujitsu among KSA schools



MEIA has played a pivotal role in championing the growth strategy for Al-Nozha and Al-Rayyan





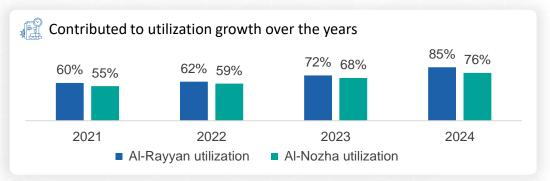
NCLE introduced MEIA in Al-Rayyan and Al-Nozha in academic year 2021/2022.



MEIA was strategically formed to enhance the utilization of Al-Rayyan and Al-Nozha campuses.



MEIA innovated KSA education with a pioneering full-day system, meeting working parents' needs.



Delivered strong financial results



SAR 37 mn

Total revenue (FY 2022 up to Q1 2024)



Operating profit (FY 2022 up to Q1 2024)



Driving growth going forward

80%

Contribution of Al-Nozha new student enrollment in 23/24 academic year

30%

Contribution of Al-Rayyan new student enrollment in 23/24 academic year

Al-Salam School flourished financially within a year post-acquisition





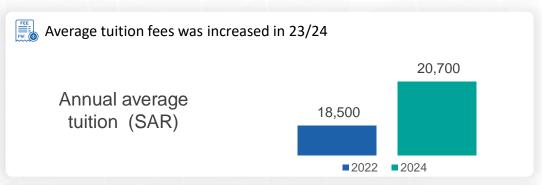
NCLE acquired Al-Salam school in Q2 of 2023.

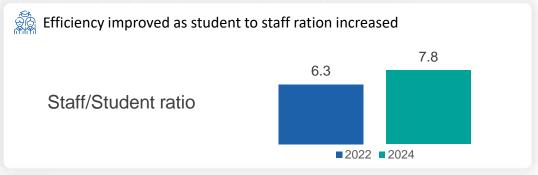


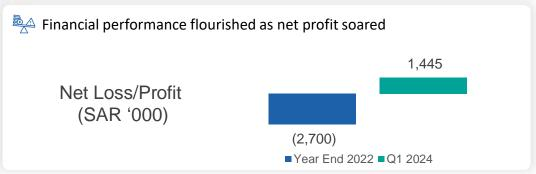
The school made net loss of 2.7 mn in 2022.



Despite student number decline, Al-Salam achieved improved financial performance in Q1 2024.







Strategic tuition and capacity adjustment has driven Qurtubah 1 growth trajectory

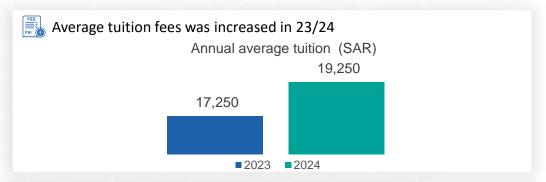


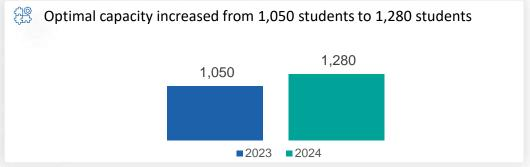


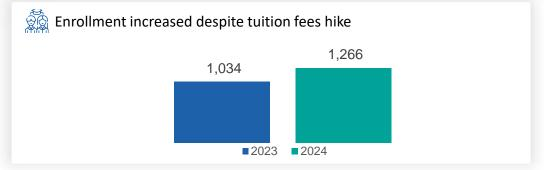
NCLE injected minimal capital of SAR 450 K to add 10 additional classrooms in the school.



Strategic tuition fee adjustment of 12% increase was introduced in the school.







Al-Aridh 1 School remained unaffected even after relocating international curriculum students to the new facility Al-Aridh 2

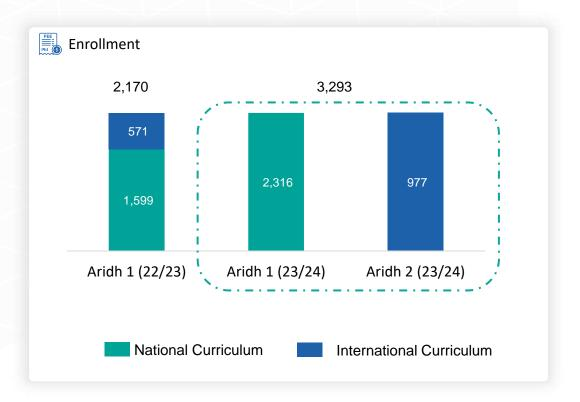




NCLE leased a new building in Al-Aridh district (Aridh 2) which was opened in 23/24 academic year.



The strategic operating model was to relocate international curriculum students from Al-Aridh 1 to the new building Al-Aridh 2.





NCLE recorded its highest earning in Q1 2024



28 K



Enrolled students

+30% Growth

From 21.6 k in Q1 2023

SAR 140.7 M



Revenue

+34% Growth

Compared to 105 M in Q1 2023

SAR 49.7 M



EBITDA

+38% Growth

Compared to 36 M Q1 2023

SAR 31.1 M



Net profit

+20% Growth

Compared to 25.9 M Q1 2023

0.72 SAR



EPS

+20% Growth
Compared to 0.60 SAR
in Q1 2023

22.1%



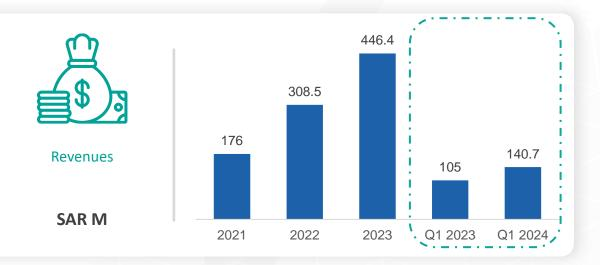
Net profit margin

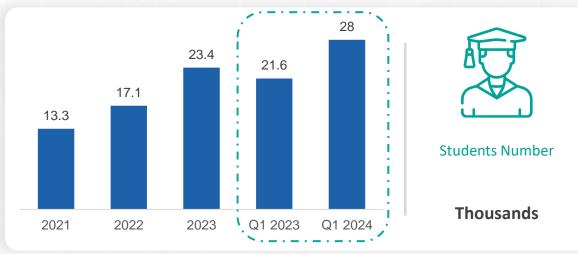
2.5% Decline

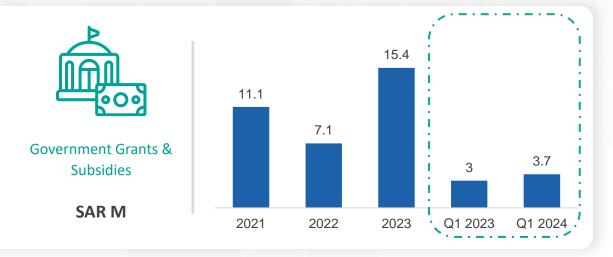
Compared to 24.6% in Q1 2023

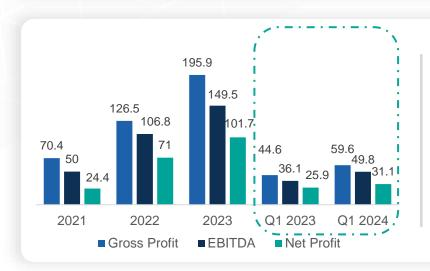
NCLE maintained healthy financial growth in Q1 2024











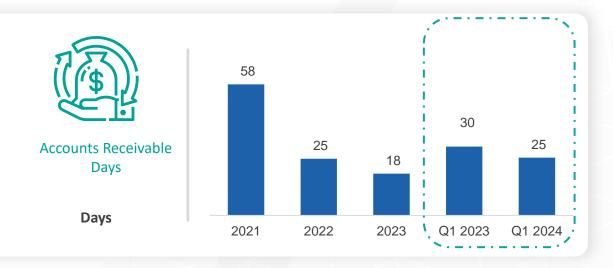


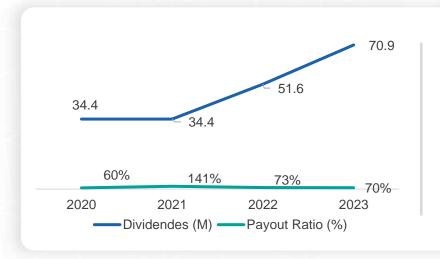




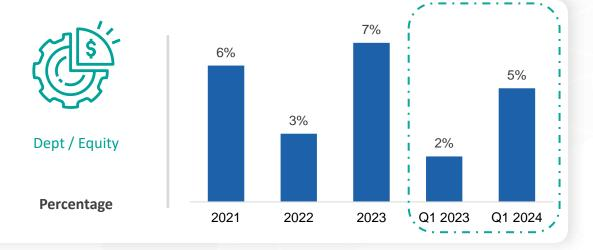
NCLE maintained healthy financial growth in Q1 2024



















NCLE campuses experienced healthy financial growth





Campuses	Al-Rayyan	Al-Rawabi	Al-Nozha	Qurtubah	Buraidah	Al-Qairwan	Al-Aridh National	Al-Aridh International	Al-Khwarizmi	Al-Ghad - King Abdullah	Al-Ghad – Al- Qairwan	Al-Dhahran	Al-Salam
Revenue	21,808,501	20,422,881	19,515,187	6,001,648	7,442,315	20,305,258	11,577,694	5,596,862	4,626,396	8,781,307	1,984,271	5,109,606	7,523,113
Government Grants & Subsidies	517,500	290,000	429,700	232,600	478,000	535,000	421,000	171,500	-	255,100	94,000	153,332	143,250
Cost	(13,169,222)	(11,060,426)	(9,904,150)	(3,257,479)	(5,407,021)	(9,782,464)	(6,981,556)	(5,088,329)	(2,061,523)	(5,885,289)	(2,690,051)	(3,055,608)	(5,165,797)
Gross Profit	9,156,779	9,652,455	10,040,737	2,976,769	2,513,294	11,057,794	5,017,138	680,033	2,564,873	3,151,118	(611,780)	2,207,330	2,500,566



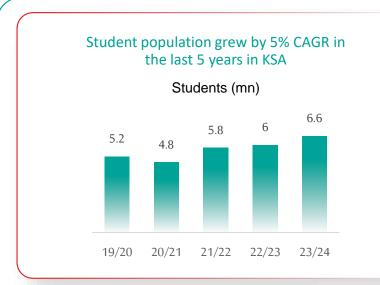


Market growth

Private school penetration shift

Internal factors





Rising female workforce participation is set to drive growth in private school enrollments Female participation in workforce (%) 36% 26% 2019 2023

Riyadh population is expected to reach 15 million by 2030

2023

2030 (EXPECTED)



32 mn

40 mn

8.6 mn

15 mn

Premium Residency and Regional HQs is key contributor to growth



الإقامية الممييزة

Premium Residency KSA has launched premium residency

200+ companies moved regional HQs to Riyadh ahead of Saudi govt contract policy



Market growth

Private school penetration shift

Internal factors



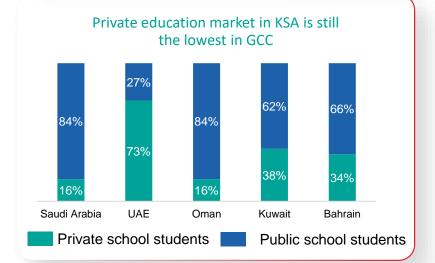
Private school penetration rate is the highest in its history

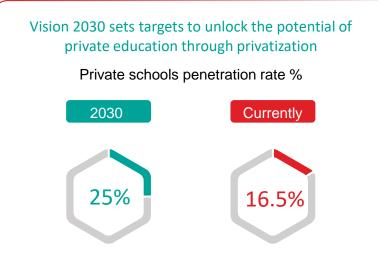
Private schools penetration rate (%)



Led primarily by national curriculum growth Enrollments ('000 students) +13% 450 National curriculum 530 620 International curriculum 22/23 23/24

This year, the private education market grew by 13%







V

Internal factors

Maturing newly opened schools

Hetteen school campus

Al-Narjis school campus

Qurtubah 2 school campus

NCLE opened 6 greenfield projects in the last 5 years which are still growing



TNS – Buraidah

Establishment: 2019

Optimal Capacity: 2,625

Utilization : 78%



TNS-Al-Qairwan

Establishment: 2020

Optimal Capacity: 4,550

Utilization: 86%



TNS - Al-Aridh

Establishment: 2021

Optimal Capacity: 3,000

Utilization : 77%



2022

Establishment:

Optimal Capacity: 2,300

Utilization: 36%



TNIS - Al-Aridh

Establishment: 2023

Optimal Capacity: 2,520

Utilization: 39%



Al-Ghad -**Al-Qairwan**

Establishment: 2023

Optimal Capacity: 1,720

Utilization: 22%





Internal factors

Maturing newly opened schools

Hetteen school campus

Al-Narjis school campus

Qurtubah 2 school campus



Land Area

12,650 sqm



Location

Riyadh, Hetteen District



Capacity

CAPEX

57 M SAR

2 K



Opening Date

Sep 2024



Land Lease Agreement

20.5 years (including 1.5 year grace period)

SAR 2.46 mn annually and increases of 10% every 5 years













Internal factors

Maturing newly opened schools

Hetteen school campus

Al-Narjis school campus

Qurtubah 2 school campus



Land Area

9,991 sqm



Location

Riyadh, Al-Narjis District



Capacity

CAPEX

49 M SAR

2 K



Opening Date

Sep 2024



Land Lease Agreement

20 years (Hijri Years) including 2 years grace period

SAR 2.15 mn annually & an annual increase of 4% starting from 11th year







Internal factors

Maturing newly opened schools

Hetteen school campus

Al-Narjis school campus

Qurtubah 2 school campus



Land Area

13,200 sqm



Location

Riyadh, Qurtubah District



Capacity

CAPEX

56 M SAR

2.5 K



Opening Date

Sep 2024



Land Lease Agreement

27 years (including 2 years grace period)

SAR 1.6 mn annually and increases of 10% every 5 years











Thank You..